

## What Drillers Want!

The SR-95 HiT has been upgraded to the Blue Tech version which includes a redesigned operator cabin, new hydraulics and mechanics for an improved efficiency.

Designed around a new energy-saving architecture, the next generation SR-95 Blue Tech is a rig that meets the demands of productivity, flexibility and functionality across all drilling setups and technologies.



### Higher performance

- Automatic control of rotary motors
- Increased extraction force
- + 14% rated torque available



### More efficient

- Optimized lines to the rotary for cutting power loss
- Diesel engine Auto low idle control for fuel saving
- Main pump with Load Sensing system
- Closed circuit on main winch





SR-95





















### Truly multipurpose

- 5 technologies: LDP, CFA, DP/TCT, TJ and CAP/CSP/VDW
- Many versions: WCS, CCS, Quick Change, 4-lines pull and the latest ETCW Direct pull and the extended versions.

### Environment-friendly

- Complies with the most stringent emission rules
- Lower CO2 emissions
- Improved combustion and cooling efficiency
- Noise reduction

### Proven ergonomics

Sliding door, fully adjustable pneumatic suspension seat, new joysticks and keybords

### Great visibility

Polycarbonate roof and stratified front glass allow to work without protection grids, LED lights with anti-glare technology and CCTV camera system with dedicated 7" display

### Most comfortable

Powerful HVAC system with recirculating air, USB port, USB or wireless phone charger mount, locked glove boxes (one is airconditioned), a large compartment for placing helmet and jacket, two dual cupholders and a file folder

### Always connected!

DMS On Board 4.0

DMS PC for a complete production analysis

DMS Manager a cloud service for superior fleet supervision







#### SR-95 Blue Tech

# Your safety is our priority

- Improved direct visibility on right-side through new compact hydraulic compartment
- Camera systems for 360° visibility, giving a clear surround view of the rig
- Powerful led lights with antiglare technology
- Cab platform access with handrails
- Lowest noise emission in its segment
- Radio remote control for safer load/unload and tramming operations
- Automatic white sound alarm during rig travelling and turret rotation
- Warning system for sleeve extension coupling for CFA / DP / TJ technologies (patent pending).





SR-95 Blue Tech

# The answer to all your job site needs

- Main winch rope anti-slack. Managed by DMS, the system indicates when to slow down the kelly bar descent in order to avoid collision with the hole bottom and excessive rope unwinding for longer rope operation life
- Automatic Mast Raising (Patented). Automatic tensioning of main and service winch ropes during mast raising and boom adjustment to ease the operations during drilling/transport/maintenance phases
- Automatic return to centre hole. Designed to speed up the discharging phase. Very high slewing precision, for a perfect centering of the casing of the kelly bar. One word: faster cycle
- Locking kelly bar visualization system. Real time display of locking connection area to simplify the operator job and to protect the rig against wearing and tearing
- CFA Autodrilling. An automatic device for CFA mode to control and to optimize the drilling parameters

- CFA Autorotary (Rotary Revolutions Speed Control). The operator can activate this function by a dedicated pedal or through joystick
- CSP Autodrilling. An automatic device for CAP/ CSP mode to control and to optimize the drilling parameters
- Drilling axis variation. Easy and fast conversion
- Potentiometers main functions in order to manually set up of the drilling parameters
- Easy maintenance, automatic lubrication of all the necessary greasing points in kelly and CFA versions
- Auxiliary cable support device, easily accessible by the banksman
- Rotary cradle sliding guide replaceable w/o dismounting the rotary





# ERGONOMICS & FUNCTIONALITY

The cabin conceptual design and development have been made in accordance to the latest ergonomics criteria, in compliance with international standards, to provide the operator with maximum comfort, visibility and accessibility.

Internal and external is finished to the highest quality.

Logical layout of rig controls to ensure peak performance in total safety.

#### CONNECTIVITY

DMS ON BOARD with a multi-language 12" touchscreen display on top of the cabin to ensure max visibility at drilling area.

Horizontal sliding and tilt-adjustment mechanism (optional).

A simple navigation menu and intuitive interactive graphics to help the operator in the day-by-day drilling planning and execution.

Buttons and switches light up when operated.

















#### **COMFORT**

**Intelligent climate control** for a pleasant indoor temperature at all times and under the most severe weather conditions by means of a powerful HVAC system. Convenient location of air conditioning filter to the left side of the cabin for an easy and quick maintenance.

#### Extra storage space including

- Compartments behind the seat and on armrests
- 3 locked glove boxes (one is air conditioned)
- Helmet and jacket compartment

- 2 dual cupholders
- File cabinet

USB port, phone charger (USB or wireless), radio player, ambient lights with LED ceiling lamps

A sliding glass door with an integrated easy-slide window to facilitate communication with drilling crew outside.

#### **VISIBILITY**

Front windshield in stratified glass possible use without protection grid for a wider uncluttered view. Solar control glass, right-side, to increase the monitor brightness inside the cab.

Four powerful led lights, anti-glare, for an incomparable illumination of the frontal working area.

A CCTV camera set with a dedicated 7" display and adjustable mirrors for a total control on the job site area surrounding the machine.











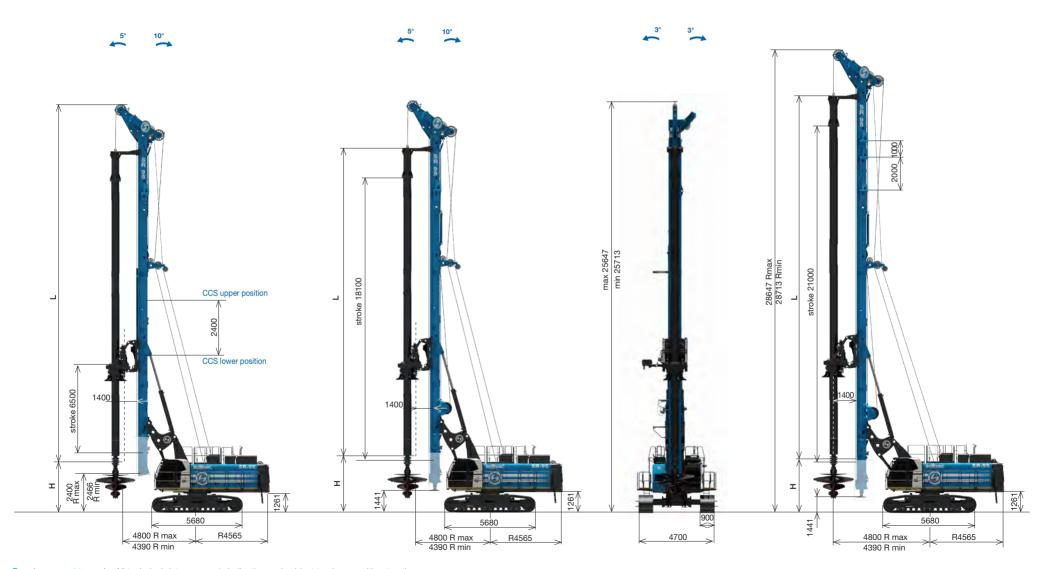


# Large Diameter Piles

Cylinder Crowd System

Winch Crowd System

Extended version



LDP - Large Diameter Piles - CCS version		
Operating weight w/o kelly bar	91700 kg	202164 lb
Max pile diameter (tool in front of the mast)	2100 mm	83 in
Max pile diameter c/w increased drilling axis (tool in front of the mast)	2700 mm	106 in
Max pile diameter w/o lower mast section 1 (tool below the mast)	3000 mm	118 in
Max pile diameter c/w increased drilling axis & w/o lower mast section <sup>1</sup> (tool below the mast)	3600 mm	142 in
Working radius <sup>3</sup>	4090 - 4800 mm	164 - 192 in
Tail swing radius	4565 mm	180 in
Max pile depth - friction kelly	89 m	292 ft
Max pile depth - locking kelly	70 m	230 ft

LDP - Large Diameter Piles - WCS version		
Operating weight w/o kelly bar	93800 kg	206794 lb
Max pile diameter (tool in front of the mast)	1900 mm	75 in
Max pile diameter c/w increased drilling axis (tool in front of the mast)	2500 mm	98 in
Max pile diameter w/o lower mast section 2 (tool below the mast)	3000 mm	118 in
Max pile diameter c/w increased drilling axis & w/o lower mast section <sup>2</sup> (tool below the mast)	3600 mm	142 in
Working radius <sup>3</sup>	4090 - 4800 mm	164 - 192 in
Tail swing radius	4565 mm	180 in
Max pile depth - friction kelly	89 m	292 ft
Max pile depth - locking kelly	70 m	230 ft

LDP - Large Diameter Piles - Extended version <sup>4</sup>		
Operating weight - w/o kelly bar - CCS version	93800 kg	206794 lb
Operating weight - w/o kelly bar - WCS version	95900 kg	211423 lb
Max pile depth - locking & friction kelly	81,4 - 101,7 m	267 - 334 ft

### Kelly bars for LDP

	Kelly	Kelly	Drilling				H <sup>5</sup>	
	type	dimens.	Deph 1	Weight	L	CCS_low	CCS_high	WCS
			m ft	<b>t</b> t(US)	m ft	m ft	m ft	m ft
	BL HD	3 x 10,5	<b>27,6</b> 90.6	<b>6,6</b> 7.0	<b>12,0</b> 39.4	<b>8,2</b> 26.9	<b>10,6</b> 34.8	<b>14,1</b> 46.3
	BL HD	3 x 13,5	<b>36,9</b> 121.1	<b>8.8 0,8</b>	<b>15,1</b> 49.5	<b>8,2</b> 26.9	<b>10,6</b> 34.8	<b>11,0</b> 36.1
s 2	BL HD	3 x 15,5	<b>43,2</b> 141.7	<b>8,9</b> 9.8	<b>17,1</b> 56.1	<b>8,2</b> 26.9	<b>9,0</b> 29.5	9,0 29.5
parts	BL HD	3 x 16,5	<b>46,0</b> 150.9	<b>9,4</b> 10.4	<b>18,1</b> 59.4	<b>8,0</b> 26.2	<b>8,0</b> <sup>4</sup> 26.2	<b>8,0</b> 26.2
8	BL HD	3 x 18,5	<b>52,3</b> 171.6	<b>10,4</b> 11.8	<b>20,2</b> 66.3	<b>5,9</b> 19.4	<b>5,9</b> <sup>4</sup> 19.4	<b>5,9</b> 19.4
	BL HD <sup>4</sup>	3 x 20	<b>55,9</b> 183.4	<b>11,1</b> 12.2	<b>21,4</b> 70.2	<b>4,7</b> 15.4	-	<b>4,7</b> 15.4
	BL HD <sup>4</sup>	3 x 21,5	<b>60,9</b> 199.8	<b>11,8</b> <i>13.0</i>	<b>23,0</b> 75.5	<b>3,1</b> 10.2	-	<b>3,1</b> 10.2
	BL HD	4 x 10,5	<b>37,2</b> 122.0	<b>6,9</b> 7.6	<b>12,0</b> 39.4	<b>8,2</b> 26.9	<b>10,6</b> 34.8	<b>14,1</b> 46.3
<b>6</b>	BL HD	4 x 13,5	<b>49,5</b> 162.4	<b>8,4</b> 9.3	<b>15,1</b> 49.5	<b>8,2</b> 26.9	<b>10,6</b> 34.8	<b>11,0</b> 36.1
÷.	BL HD	4 x 15,5	<b>57,6</b> 189.0	<b>9,4</b> 10.4	<b>17,1</b> 56.1	<b>8,2</b> 26.9	<b>9,0</b> 29.5	9,0 29.5
ts <sup>2</sup>	BL HD	4 x 16,5	<b>61,5</b> 201.8	<b>9,9</b> 10.9	<b>18,1</b> 59.4	<b>8,0</b> 26.2	<b>8,0</b> <sup>4</sup> 26.2	<b>8,0</b> 26.2
parts <sup>2-3-6</sup>	BL HD	4 x 18,5	<b>69,9</b> 229.3	<b>11,0</b> 12.1	<b>20,2</b> 66.3	<b>5,9</b> 19.4	<b>5,9</b> <sup>4</sup> 19.4	<b>5,9</b> 19.4
4	BL HD <sup>4</sup>	4 x 19,5	<b>74,0</b> 242.8	<b>11,5</b> <i>12.7</i>	<b>21,1</b> 69.2	<b>5,0</b> 16.4	-	<b>5,0</b> 16.4
	BL HD <sup>4</sup>	4 x 20	<b>74,7</b> 245.1	<b>11,7</b> 12.9	<b>21,4</b> 70.2	<b>4,7</b> 15.4	-	<b>4,7</b> 15.4
	BL HD <sup>4</sup>	4 x 21,5	<b>81,4</b> 267.1	<b>12,5</b> <i>13.8</i>	<b>23,0</b> 75.5	<b>3,1</b> 10.2	-	<b>3,1</b> 10.2
	FR HD	5 x 10,5	<b>46,6</b> 152.9	7,7 8.4	<b>12,0</b> 39.4	<b>8,2</b> 26.9	<b>10,6</b> 34.8	<b>14,1</b> 46.3
	FR HD	5 x 13,5	<b>62,4</b> 204.7	<b>9,5</b> 10.5	<b>15,1</b> 49.5	<b>8,2</b> 26.9	<b>10,6</b> 34.8	<b>11,0</b> 36.1
ဗ	FR HD	5 x 15,5	<b>72,3</b> 237.2	<b>10,8</b> 11.9	<b>17,1</b> 56.1	<b>8,2</b> 26.9	<b>9,0</b> 29.5	9,0 29.5
parts	FR HD	5 x 16,5	<b>77,0</b> 252.6	<b>11,4</b> 12.6	<b>18,1</b> 59.4	<b>8,0</b> 26.2	<b>8,0</b> <sup>4</sup> 26.2	<b>8,0</b> 26.2
	FR HD	5 x 18,5	<b>87,5</b> 287.1	<b>12,7</b> 14.0	<b>20,2</b> 66.3	<b>5,9</b> 19.4	<b>5,9</b> <sup>4</sup> 19.4	<b>5,9</b> 19.4
5	FR HD <sup>4</sup>	5 x 19	<b>88,9</b> 291.7	<b>13,0</b> <i>14.3</i>	<b>20,4</b> 66.9	<b>5,7</b> 16.4	<b>5,7</b> <sup>4</sup> 16.4	<b>5,7</b> 16.4
	FR HD <sup>4</sup>	5 x 20	<b>94,2</b> 309.1	<b>13,6</b> 15.0	<b>21,4</b> 70.2	<b>4,7</b> 15.4	-	<b>4,7</b> 15.4
	FR HD <sup>4</sup>	5 x 21,5	<b>101,7</b> 333.7	<b>14,6</b> 16.0	<b>22,9</b> 75.1	<b>3,2</b> 10.2	-	<b>3,2</b> 10.2

<sup>1</sup> cylinder crowd in upper position, depth reduced by 2,4 m (7.8 ft)
2 rotary stroke and depth reduced by 2,4 m (7.8 ft)
3 working radius with increased drilling axis: 4390 - 4800 mm (173 - 189 in)
4 special package with mast extension on request

<sup>&</sup>lt;sup>1</sup> drilling depth is calculated with kelly bar c/w stub 200x200 & drilling tool 1500 mm (4.9 ft) long; drilling depth is reduced by 2.4 m (7.8ft) without lower mast section or CCS in upper position; drilling depth is reduced by 0.1 m (0.33ft) with increased drilling axis.

<sup>&</sup>lt;sup>2</sup> friction type is also available with the same dimension

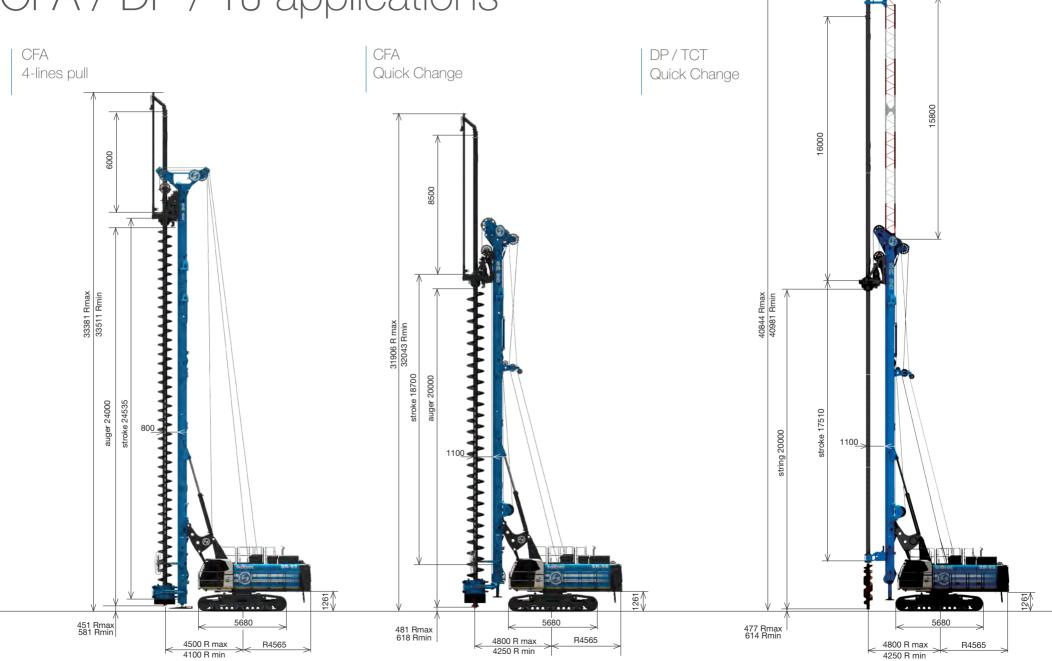
<sup>&</sup>lt;sup>3</sup> rotary torque derated

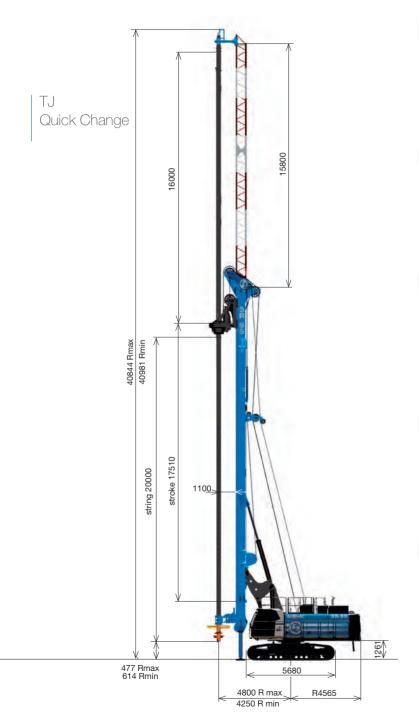
<sup>&</sup>lt;sup>4</sup> available only c/w 3 m (9.8 ft) mast extension kit

<sup>&</sup>lt;sup>5</sup> clearance c/w 3 m (9.8 ft) mast extension kit.

<sup>&</sup>lt;sup>6</sup> data referred to kelly "full depth" type; available "full torque" type..

# CFA / DP / TJ applications





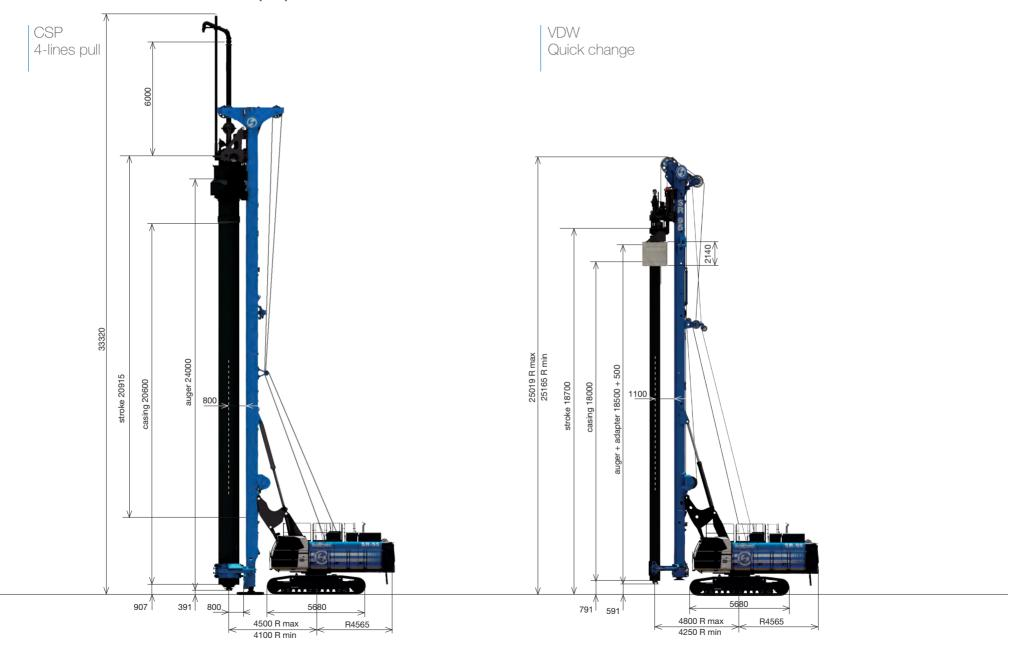
CFA - Continuous Flight Auger - 4-lines pull		standard version	•	extended version 3
Operating weight (c/w 6 m - 20 ft sleeve extension, w/o auger)	96000 kg	211644 lb	96500 kg	212746 lb
Max pile diameter	1200 mm	47 in	1200 mm	47 in
Max length of auger	24 m	79 ft	26 m	85 ft
Max length of sleeve extension	8,5 m	28 ft	8,5 m	28 ft
Max pile depth (c/w 8,5 m - 28 ft sleeve extension) 1	32,5 m	107 ft	34,5 m	113 ft
Nominal extraction force	1110 kN	249534 lbf	1110 kN	249534 lbf
Additional crowd force on auger <sup>2</sup>	100/484 kN	22481/108806 lbf	100 / 484 kN	22481/108806 lbf
CFA - Continuous Flight Auger - Quick change		standard version	•	extended version <sup>3</sup>
Operating weight (c/w 8,5 m - 28 ft sleeve extension, w/o auger)	96700 kg	213187 lb	98800 kg	217817 lb
Max pile diameter	1200 mm	47 in	1200 mm	47 in
Max length of auger	20 m	66 ft	23 m	75 ft
Max length of sleeve extension	8,5 m	28 ft	8,5 m	28 ft
Max pile depth (c/w 8,5 m - 28 ft sleeve extension) 1	26,5 m	87 ft	29,5 m	97 ft
Nominal extraction force	1000 kN	224805 lbf	1000 kN	224805 lbf
Additional crowd force on auger	484 kN	108806 lbf	484 kN	108806 lbf
CFA - Continuous Flight Auger - Direct Quick change		standard version	•	extended version <sup>3</sup>
Operating weight (c/w 8,5 m - 28 ft sleeve extension, w/o auger)	96500 kg	212746 lb	98600 kg	217376 lb
Max pile diameter	1200 mm	47 in	1200 mm	47 in
Max length of auger	20 m	66 ft	23 m	75 ft
Max length of sleeve extension	8,5 m	28 ft	8,5 m	28 ft
Max pile depth (c/w 8,5 m - 28 ft sleeve extension) 1	26,5 m	87 ft	29,5 m	97 ft
Nominal extraction force	484 kN	108806 lbf	484 kN	108806 lbf
Additional crowd force on auger	484 kN	108806 lbf	484 kN	108806 lbf

DP - Displacement pile - Quick change <sup>4</sup>		standard version	e.	xtended version <sup>3</sup>
Max recommended DP/TCT pile diameter	600 mm	24 in	600 mm	24 in
Max recommended TCT pile diameter	800 mm	31.50 in	800 mm	31.50 in
Max length of string	20 m	66 ft	23 m	75 ft
Max pile depth w/o lattice boom extension c/w 8,5 m (27.8 ft) string extension	25,5 m	84 ft	28,5 m	94 ft
Lattice boom extension length	16 m	52 ft	n.a.	n.a.
Max pile depth c/w lattice boom extension	33 m	108 ft	n.a.	n.a.

TJ - Turbo jet - Quick change <sup>4</sup>		standard version	e	ctended version 3
Max recommended TJ pile diameter	1900 mm	75 in	1900 mm	75 in
Max length of string	20 m	66 ft	23 m	75 ft
Max pile depth w/o lattice boom extension c/w 6 m (19,6 ft) string extension	23 m	75 ft	26 m	85 ft
Lattice boom extension length	16 m	52 ft	n.a.	n.a.
Max pile depth c/w lattice boom extension	33 m	108 ft	n.a.	n.a.

<sup>1</sup> depth reduced by 1,5 m (4.9 ft) with hydraulic auger cleaner
2 depth reduced by 0,2 m (0.66 ft) with 100 kN - by 1,4m (4.5 ft) with 484 kN
3 special package with mast extension on request
4 DP/TCT and TJ are also available with 4-lines pull version

# CSP / VDW applications



CSP - Cased secant piles - 4-lines pull <sup>1</sup>		
Max pile diameter	800 / 1000 <sup>2</sup> mm	31.5 / 39.1 <sup>2</sup> in
Max augered depth (c/w 6 m - 19.7 ft auger extension)	26,3 m	87 ft
Max cased depth	19,7 m	65 ft
Auger max torque (intermittent)	250 kNm	184387 lbf*ft
Max auger speed rotation	26,3 rpm	25.4 rpm
Auger pull up/down	1110 / 332 kN	249534 / 74635 lbf
Casing max torque (intermittent)	252,6 kNm	185863 lbf*ft
Max casing speed rotation	5 rpm	5 rpm
Casing pull up/down	816 <sup>3</sup> kN	183441 / 108806 lbf

VDW 2010 - Cased secant piles - Quick change		standard version		extended version 3
Operating weight (w/o auger and casing)	95400 kg	209437 lb	97800 kg	214287 lb
Max pile diameter	800 mm	31.50 in	600 / 800 <sup>2</sup> mm	23.6 / 31.52 ² ft
Max augered depth w/o auger cleaner	18 m	59 ft	21 m	69 ft
Max cased depth w/o auger cleaner	17,8 m	58 ft	20,8 m	68 ft
Casing max torque	203 kNm	147510 lbf*ft	203 kNm	147510 lbf*ft
Max casing speed rotation	18 rpm	20 rpm	18 rpm	20 rpm
Auger max torque	101,4 kNm	73755 lbf*ft	101,4 kNm	73755 lbf*ft
Max auger speed rotation	37,9 rpm	40 rpm	37,9 rpm	40 rpm
VDW pull up/down	850 / 484 kN	191084 / 108806 lbf	850 / 484 kN	191084 / 108806 lbf

<sup>1 17,3</sup> t (30140 lb) counterweight is required

The SR-95 Blue Tech has a very wide offer for the cased augered piles technology.

The rig can be fitted with the "classic" CAP/CSP system developed by Soilmec or with the new VDW system.

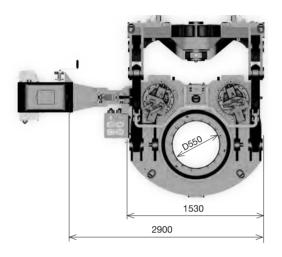
The CAP/CASP system, with the machine in 4-lines pull version, enables you to get the higher performance thanks to the independent rotaries and a very high extraction force.

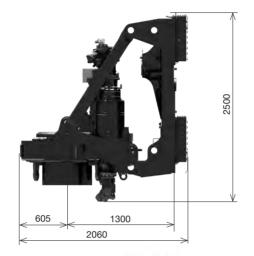
The VDW system ensure an easy conversion from quick change and allows a front of wall minimum distance.

<sup>&</sup>lt;sup>2</sup> special undercarriage required

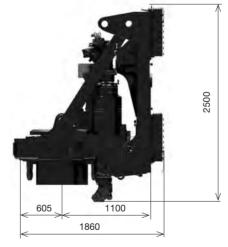
<sup>&</sup>lt;sup>3</sup> special package with mast extension on request

# Rotary



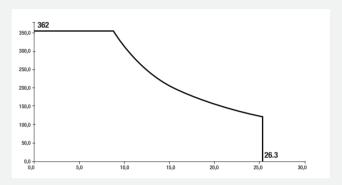






Туре		
Max torque	362,4 kNm	267292 lbf*ft
1 <sup>st</sup> gear rated torque	342 kNm	252246 lbf*ft
Max drilling speed	26,3 rpm	26.3 rpm
Max spin off speed	120 rpm	120 rpm
Weight (w/o cradle and casing flange)	5040 kg	11111 lb

#### Rotary torque diagram



Kelly bars for rotary OD 482 mm /19 in

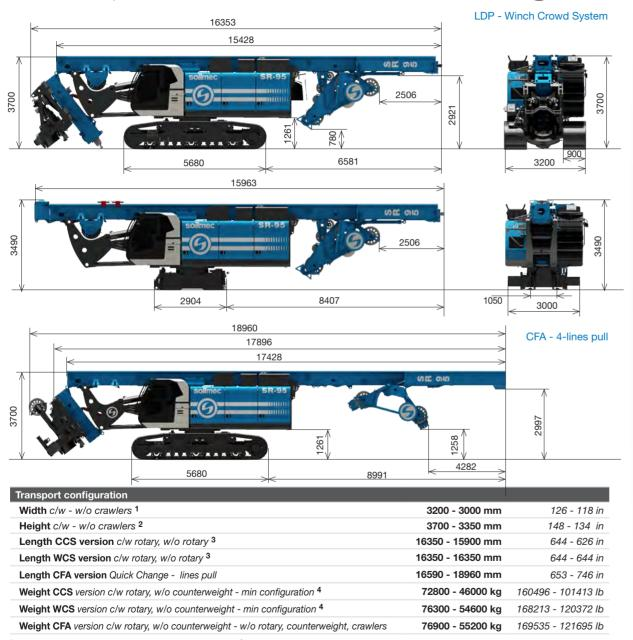
Rotary motors displacement automatic controlled by DMS.

Engine power saving in a resulting lower consumption thanks the contribution of the main valve fitted on rotary

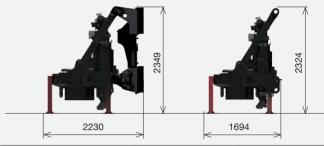
The rotary sleeve is composed of symmetrical and interchangeable ribs in order to reduce maintenance time. The inner passage is 550 mm (21.6 in) without ribs.

The variable drilling axis device (from 1100 mm to 1400 mm / 45 in to 55 in) ensures the maximum geometric clearance in front of the mast (CCS up to diameter 2700 mm / 106 in - WCS up to diameter 2500 mm / 98 in)

# Transport, dimensions & weights



<sup>&</sup>lt;sup>1</sup> 3400 - 3000 (134 - 118 in) c/w special undercarriage <sup>2</sup> 3750 - 3400 (149 - 134 in) c/w special undercarriage



Transport configuration	Rotary		
Weight	4780 kg	14727 lb	
Width w/o cradle	2456 mm	97 in	



Transport configuration	Counterweight		
Transport weight	15100 kg	33289 lb	
Thickness	895 mm	35 in	



Transport configuration	Craw	ler
Transport weight for each element 1	8000 kg	17637 lb
Thickness	900 mm	35 in

<sup>1 9000</sup> kg (19842 lb) c/w special undercarriage

<sup>&</sup>lt;sup>3</sup> for extended version, add. 2000 mm (79 in)

<sup>34</sup> in) c/w special undercarriage <sup>4</sup> for extended version, add. 2200 kg (4850 lb)

## Technical data






Undercarriage		
Туре	variable gauge, telescoping removable sides	variable gauge, telescoping removable sides
Overall width with retracted/extended crawlers	3200 / 4700 mm	126 / 185 in
Width of triple grouser track shoes	900 mm	35.4 in
Overall length of crawlers	5680 mm	224 in
Traction force	668 kN	150172 lbf
Travelling speed	1,9 km/h	1.2 mph
Special undercarriage - CSP & TJ version		
Туре	variable gauge, telescoping removable sides	variable gauge, telescoping removable sides
Overall width with retracted/extended crawlers	3400 / 5000 mm	134 / 197 in
Width of triple grouser track shoes	900 mm	35.4 in
Overall length of crawlers	5968 mm	235 in
Traction force	771 kN	173328 lbf
Travelling speed	1,65 km/h	1.03 mph











CCS_Cylinder Crowd System		
Stroke	6500 mm	256 in
Crowd force pull (down/up)	280 / 365 kN	62945 / 82054 lbf
Speed up (slow/fast)	3,7 / 10,8 m/min	12 / 35.4 ft/min
Speed down (slow/fast)	3,5 / 11 m/min	11.5 / 36 ft/min

WCS_Winch Crowd System		
Stroke <sup>2</sup>	18800 mm	740 in
Crowd force pull (down/up)	484 / 484 kN	108800 / 108800 lbf
Speed up (slow/fast)	6 / 26 m/min	19.7 / 85.3 ft/min
Speed down (slow/fast)	6 / 26 m/min	19.7 / 85.3 ft/min

<sup>2</sup> stroke 21100 mm (831 in) with 3 m (10 ft) mast extension is available on request



Line pull (1 <sup>st</sup> layer)	
Rope diameter	
Rope speed (1 <sup>st</sup> layer)	
Main winch - single laye	r (
Type	
туре	
Line pull	
- 71	

Main winch - standard

Type

Rope layers

Main winch - single layer (On	request)	
Туре	controlled descent	controlled descent
Line pull	350 kN	78683 lbf
Rope diameter	32 mm	1.26 in
Rope speed	80 m/min	263 ft/min
Auxiliary winch		

controlled descent

352 kN

32 mm 80 m/min controlled descent

79133 lbf 1.26 in

263 ft/min

Auxiliary winch		
Туре	controlled descent	controlled descent
Rope layers	2	2
Line pull (1 <sup>st</sup> layer)	134 kN	30124 lbf
Rope diameter	22 mm	0.87 in
Rope speed (1 <sup>st</sup> layer)	70 m/min	230 ft/min

Noise		
Sound power level c/w Tier 4f Engine c/w Tier 4f EU Stage V, US EPAEngine	108 dB	108 dB
Sound pressure level in cab c/w Tier 4f EU Stage V, US EPAEngine	70 dB	70 dB
Vibration transmitted to the hand-arm system of the machine operator	< 2,5 m/s <sup>2</sup>	< 8.2 ft/s <sup>2</sup>
Vibration transmitted to the whole body of the machine operator	< 0,5 m/s <sup>2</sup>	< 1.67 ft/s <sup>2</sup>







Soilmec H-cab. By assessing the specific application and listening properly to the wishes and requiments of the operators, Soilmec provides the optimal operator cabin for comfort. Ergonomic seat with air suspension, fully adjustable, lumbar support, air management, as well as lines of sight, quality and safety are standard aspects considered during the design of the right configuration for the cabin.

- Cabin width 1050 mm 3.4 ft
- Sliding door, Courtesy lights, Air conditioning system and climate control unit, Radio player with USB aux port

DMS control system, developed and manufactured by Soilmec - is designed to give you a total control over performance, production and all your drilling rigs. In real time all the information relating to the operation work cycles and diagnostics of faults are shown on a multilanguage touch screen display installed in the cab.

All drilling operations are actuated by two innovative joysticks.

Automatic controls of rotary head and drilling phases are available on request thanks to simple-implementation of our DMS system.

# Configurations

NDERCARRIAGE	
Variable gauge, telescopic removable sides	
Stabilizers cylinders	
Hydraulic prearrangement for casing oscillator	
Mechanical prearrangement for casing oscillator	
VRM200KL casing oscillator	
Radio remote control for tramming operation	
Radio remote control for dismounting track	
Machine anchor points for transport	
PPER STRUCTURE	
Diesel engine CAT C15 ACERT EU Stage IIIA – US EPA Tier 3	
Diesel engine Cummins X15 EU Stage V – US EPA Tier 4F	
Start and slow system	
Electroproportional system	
Harness technology for electrical system	
Automatic greasing package	
Compressor kit	
Electro-proportional system	
Washer lance	
Removable catwalk 900 mm (35.4 in) wide c/w handrails	
Foldable catwalk 900 mm (35.4 in) wide c/w handrails	
Acoustic alarm for tramming	
Lighting led system package	
Sound proofed canopies	
Silent pack	
Hydraulic prearrangement for additional technologies	
-CAB	
Front protective grille	
Falling object protective structure (FOPS)	
Lower front protective grille	
Rearview mirrors	
Comfort packakge (cup holder, radio, A/C system, USB port & 12 V power socket, roll-up awning, courtesy lights)	
Operator seat (air suspension, lumbar support, fully adjustable positioning, safety belt & operator presence micro-switch)	
Sliding door	
Sliding window	
Lighting system in front of the cab	
Front tools support	

DMS ON BOARD with technological package	
DMS PC	•
DMS manager 4.0	0
GSM / GPRS / WIFI Modem	•
DMS ON BOARD adjustable monitor 12" touch screen	•
Video control by 5 cameras with display in the cab	•
Inclinometer device with automatic verticality	•
WINCHES	
Main winch SW350 model - multi layers	
Main winch SW350 model - single layer	С
Load cell for main winch	С
Limit switch for rope winding and winches	
Depthmeter for main winch	•
Anti-slack system for main winch	0
Service winch SW130 model	•
Load cell for service winch	•
Swivel for auxiliary winch	0
Service rope holder	•
ROTARY UNIT	
Rotaty unit RD 340 model Max torque intermitted: 351 kNm (258880 lbs*ft)	
Replaceable drive ribs	
Automatic greasing kit for cradle	
Automatic control of motor displacement	•
Oil discharge conveying system	•
MAST	
Upper foldable mast element	
Lower foldable mast element	
Automatic greasing package for cathead	0
Hydraulic cathead folding kit	
Hydraulic upper mast folding kit	
Double positioning of cylinder	
KELLY BAR TECHNOLOGY	
Rotary sleeve with 3 ribs	•
Cardan joint	•
Flange for casing driving d. 1500 mm (59 in)	•

Telescopic mast foot (only for WCS)	
Variable Drilling axis from 1100 mm (43 in) to 1400 (55 in)	•
Package for long mast - upgraded version	0
Spin off discharging system	•
"Click-click" discharging system	•
Kelly bar guide	•
CEA TECHNOLOGY	

#### CFA TECHNOLOGY

Sleeve 6 m (19.7 in) long 25HD-5	0
Sleeve 8,5 m (27.8 in) long 25HD-5	0
Package for CFA quick change & direct quick change	•
Package for CFA 4-lines pull	0
DMS ON BOARD with automatic auger lifting	•
Concrete pipe on turret and mast	0
Autodrilling package	•
Autorotary package	•
Automatic greasing kit for sheeves block	0
Additional pull-down winch	0
Hydraulic universal openable lower guide Ø 1200mm (47.2 in)	•
Auger cleaner star type	•
Double roller auger cleaner Ø 1200 mm (47.2 in)	0
Wi-Fi pressure transducer kit for concrete line	0
Pressure transducers kit	•
Hydraulic prearrangement for VTH-1 vibrator	0
Warning system for CFA sleeve extension coupling (patent pending)	•

#### OTHER TECHNOLOGIES

CSP technology for 4-lines pull version
Special undercarriage for CSP version
VDW tech.for Quick Change std and Direct Quick Change version
DP/TCT tech.for Quick Change std and Direct Quick Change ver.
TJ tech.for Quick Change std and Direct Quick Change version



 $<sup>\</sup>ensuremath{^{\bigstar}}$  The technology package is only referred to the machine set up in this specific version

